SFL TRANSITION OVERVIEW PACKET SOUTH

FY23

Transitioning Soldier Overview



TABLE OF CONTENTS

Contents

Introduction	2
Southern Region	3
Alabama	5
Information on Soldiers Transitioned to Alabama (1,628)	6
Arkansas	7
Information on Soldiers Transitioned to Arkansas (308)	8
Florida	9
Information on Soldiers Transitioned to Florida (3,905)	10
Georgia	11
Information on Soldiers Transitioned to Georgia (3,951)	12
Louisiana	13
Information on Soldiers Transitioned to Louisiana (664)	14
Mississippi	15
Information on Soldiers Transitioned to Mississippi (373)	16
North Carolina	17
Information on Soldiers Transitioned to North Carolina (4,270)	18
Oklahoma	19
Information on Soldiers Transitioned to Oklahoma (897)	20
South Carolina	21
Information on Soldiers Transitioned to South Carolina (1,218)	22
Texas	23
Information on Soldiers Transitioned to Texas (9,392)	24
Contact/ Company Information	

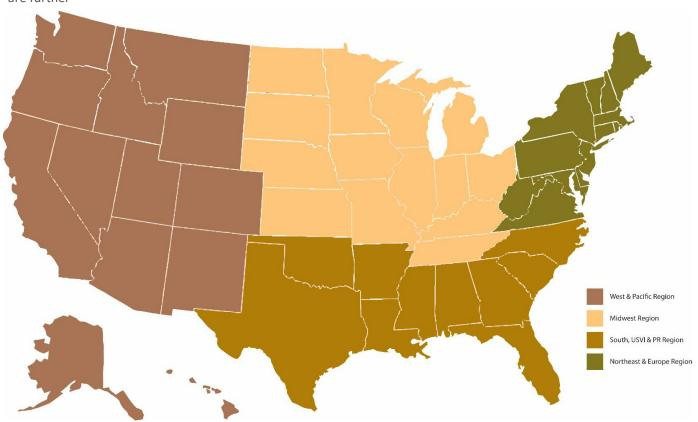
Introduction

SOLDIER FOR LIFE

Every year, roughly 62,000 Soldiers transition out of the Army*. To better serve this population, the Soldier for Life Analytics and Research team conducts a thorough investigation on the demographics of those that transitioned back into the civilian population, state by state. While we cannot know with exact certainty the number of Soldiers in our sampling that relocated to, or remained in, these areas, this is currently the best tool we have to speculate about the population and location for post service residency. In addition to assessing where Soldiers planned on residing after service, we simultaneously evaluated where they entered from. Each state overview is broken down by how many Soldiers entered service from that state, how many stated an intent to return/stay in that state, and how many non-state natives planned on making that state their home. The data are further

broken down by those individuals who transitioned from an installation within the state and those who transitioned from another state. Demographics are also provided on the bottom of each page for all Soldiers who planned on going to or staying in the state. All data presented in the following analysis is derived strictly from transitioned Soldiers' DD-214s, which is populated from the Army's TRANSPROC system. Data pulled spans the 2023 fiscal year (FY23).

It is important to note that if there are less than 100 soldiers that transitioned to a state this review will not include that state.



^{*}Transition data only includes Soldiers within the Army's Active component and does account for National Guard or Reservists.

Southern Region

South Director LTC Joshua Ginn South Deputy Director MSG Christopher Nastari



FY23 SOUTH
PAGE INTENTIONALLY LEFT BLANK

Alabama

Total Soldiers Entered in AL

Did not enter in AL (57,131)

Total Army Records

	, -					
Total from AL staying in AL	708	708 Loss of 1,696 Alabamans				
Total Soldiers Transitioned to AL	1,628		Gain of 920 non-Alabamans			
Entered in AL (2,404)	Transitioned from a base in AL Fort Novosel 167(104/63) Redstone Arsenal 14(13/1)	181	Staying in AL Going to another state	117	64	
	Transitioned from a base NOT in AL	2,223	Going to AL Going to another state	591	1,632	

Transitioned from a base in AL

Transitioned from a base NOT in AL

59,535

2,404

2.213

54,918

Staying in AL

Going to AL

Going to another state

Going to another state

Total to another state

26

Total to Alabama

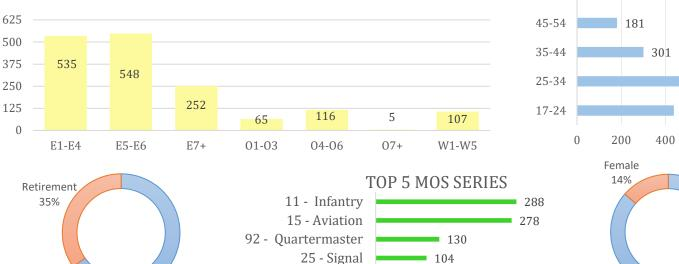
AGE

55+

INFORMATION ON SOLDIERS TRANSITIONED TO ALABAMA (1,628)

Separation

65%



19 - Armor

Male 86%

438

600

404

516

1,628

1,809

54,402

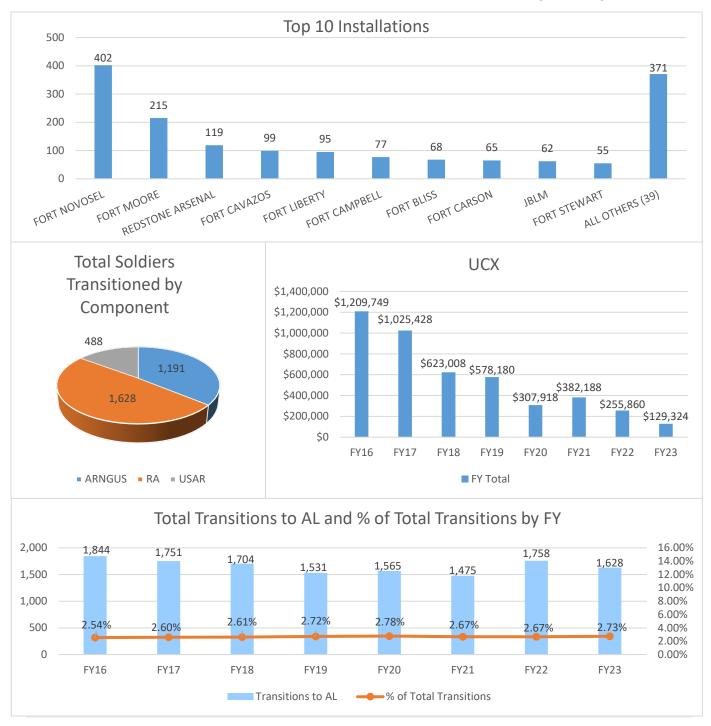
57,907

682

800

Page | 5

Information on Soldiers Transitioned to Alabama (1,628)



Page | 6

81%

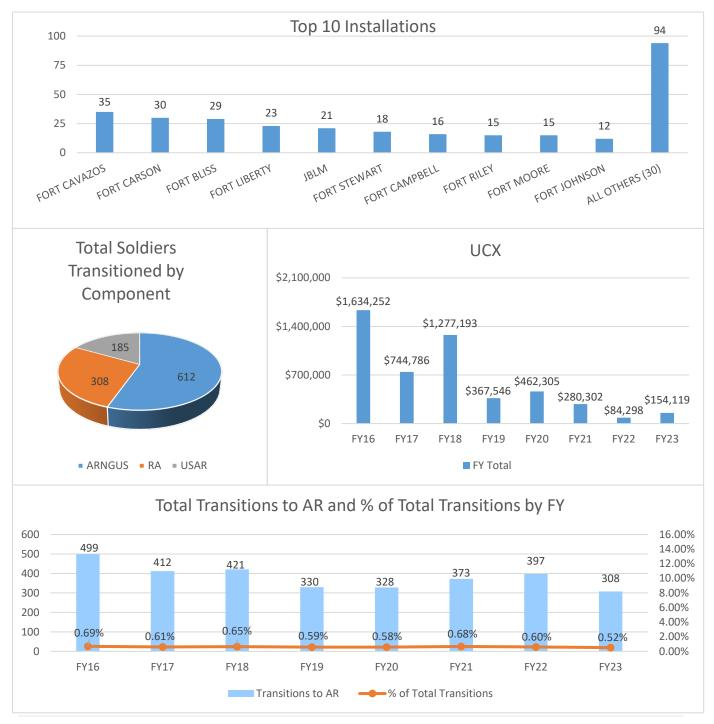
Arkansas

FY23 Arkansas Total Army Records Total Soldiers Entered in AR Total from AR staying in AR Total Soldiers Transitioned to AR Entered in AR (387)	Transitioned from a bas	Loss of 214 Arkansar Gain of 135 non-Arka Staying in AR				
, ,	N/A			Going to another sta	te	0
	Transitioned from a bas	e NOT in AR	387	Going to AR Going to another sta	173 te	214
Did not enter in AR (59,148)	Transitioned from a bas	e in AR	0	Staying in AR	0	
	Transitioned from a bas	e NOT in AR	59,148	Going to another sta Going to AR	te 135	0
		55/= 15	Going to another sta	te	59,013	
				Total to Arkansas Total to another sta	308 te	59,227
1NFORMATION ON SOLDIERS 1 200 150 100 175	RANSITIONED TO ARK	ANSAS (308)		AGE 55+ 2 45-54 10 35-44 39	9	113
50 — 87 — 23	9 10	1	3	17-24		144
0 E1-E4 E5-E6 E7+	01-03 04-06	_	V1-W5	0 50	100	150
Retirement 19%	0100		S SERIES		nale	

The above table and charts contain data extracted from the annual TRANSPROC report and is filtered to show Active Component Soldiers receiving either an Honorable or an Other than Honorable General Discharge. Some of the data in the above charts contain blank fields and may not reflect the total number of Soldiers transitioned to the state.

92%

Information on Soldiers Transitioned to Arkansas (308)

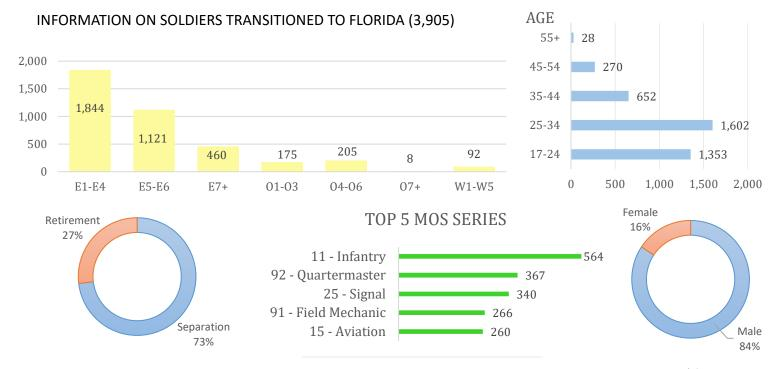


Florida

EV23	rida

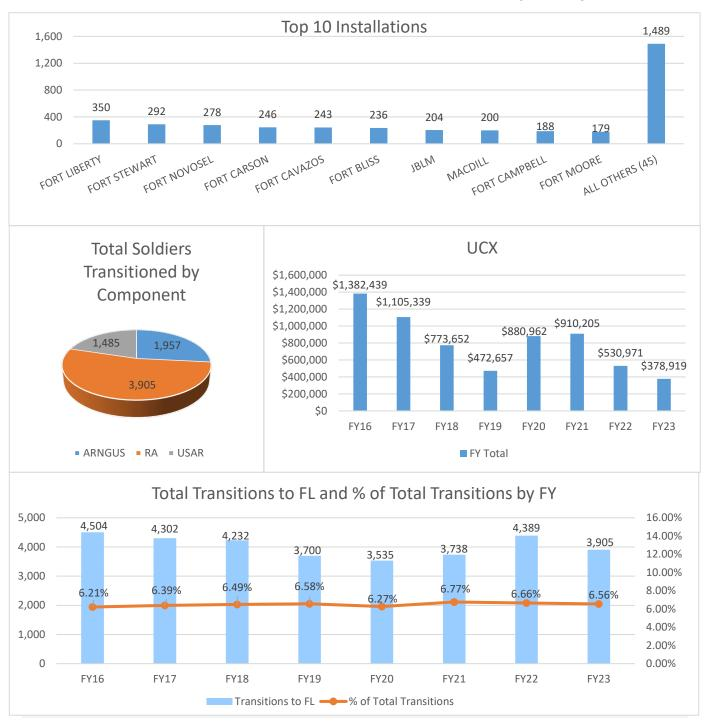
Total Army Records	59,535	
Total Soldiers Entered in FL	4,733	
Total from FL staying in FL	2,286	Loss of 2,447 Floridians
Total Soldiers Transitioned to FL	3,905	Gain of 1,619 non-Floridians

Entered in FL (4,733)	Transitioned from a base in FL	47	Staying in FL	42	
	MacDill, AFB 47(42/5)		Going to another state		5
	Transitioned from a base NOT in FL	4,686	Going to FL	2,244	
			Going to another state		2,442
Did not enter in FL (54,802)	Transitioned from a base in FL	206	Staying in FL	158	
			Going to another state		48
	Transitioned from a base NOT in FL	54,596	Going to FL	1,461	
			Going to another state		53,135
			Total to Florida	3,905	
			Total to another state		55,630



Page | 9

Information on Soldiers Transitioned to Florida (3,905)



Page | 10

Georgia

FY23 Georgia Total Army Records Total Soldiers Entered in GA Total from GA staying in GA Total Soldiers Transitioned to Entered in GA (3,297)	59,535 3,297 1,224 5A 3,951 Transitioned from a base in GA 502 Fort Moore 196(111/85) Fort Eisenhower 69(58/11) Fort Stewart 184(146/38) Hunter Army Airfield 53(42/11)	Loss of 2,073 Georgians Gain of 2,727 non-Georgians Staying in GA 357 Going to another state 145					
	Transitioned from a base NOT in GA 2,795	Going to GA 867 Going to another state 1,928					
Did not enter in GA (56,238)	Transitioned from a base in GA 5,456 Transitioned from a base NOT in GA 50,782	Staying in GA 1,766 Going to another state 3,690 Going to GA 961 Going to another state 49,821 Total to Georgia 3,951 Total to another state 55,584					
1,600 INFORMATION ON SOL	DIERS TRANSITIONED TO GEORGIA (3,951)	AGE 55+ 40 45-54 287					
1,200 — 1,516 — 1,232 — 400 — — — — — — — — — — — — — — — — —	256 198 3 140	35-44 847 25-34 1,722					
E1-E4 E5-E6 Retirement 34% Separa	TOP 5 MOS SERIES 11 - Infantry 92 - Quartermaster 25 - Signal 91 - Field Mechanic 314	0 500 1.000 1.500 2.000 Female 21% Male					

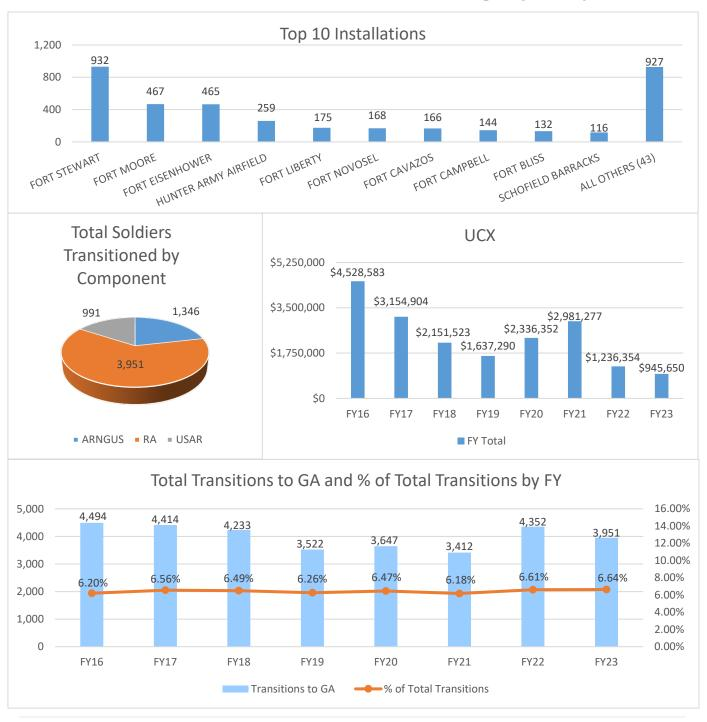
The above table and charts contain data extracted from the annual TRANSPROC report and is filtered to show Active Component Soldiers receiving either an Honorable or an Other than Honorable General Discharge. Some of the data in the above charts contain blank fields and may not reflect the total number of Soldiers transitioned to the state.

79%

15 - Aviation

66%

Information on Soldiers Transitioned to Georgia (3,951)



Page | 12

Louisiana

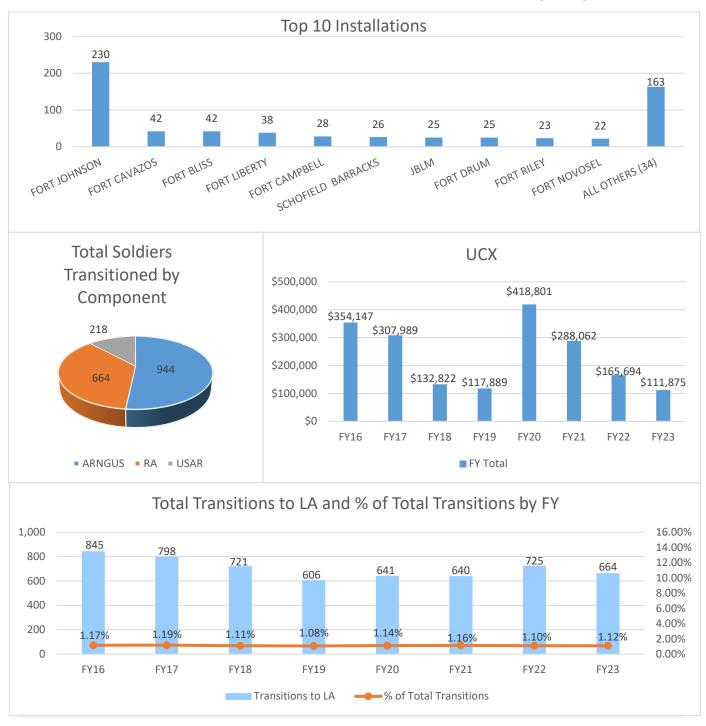
Total Ar Total Sc Total fro Total Sc	om LA sta oldiers Tra	ered in LA ying in LA Insitioned to LA			59,53! 1,236 399 664	Loss of 837 Louisianians Gain of 265 non-Louisianians				
Entered	d in LA (1,	236)		oned from a b inson 84(56/2		84	Staying in LA Going to anoth	er state	56	28
			Transitio	Transitioned from a base NOT in LA 1,152				Going to LA Going to another state		
Did not	enter in	LA (58,299)	Transitio	oned from a b	ase in LA	1,069	Staying in LA	or stata	174	895
			Transitio	oned from a b	ase NOT in LA	57,230	Going to anoth Going to LA		91	
							Going to anoth Total to Louisia	664	57,139	
							Total to anoth	er state		58,871
IN	FORMAT	ON ON SOLDI	ERS TRANS	ITIONED TO	LOUISIANA (6	564)	AGE 55+ 6			
400 -								36		
300 -							35-44	100		
200 -	351						25-34	100		245
100 -		170	91	27						
0 -				27	14	11	17-24			277
	E1-E4	E5-E6	E7+	01-03	04-06	W1-W5	0	100	200	300
Ret	tirement 24%		91 - Fi	11 - Infantry Juartermaster ield Mechanic 25 - Signal		SERIES 82 53 45	130	Female 17%		

 $Page \mid 13$ The above table and charts contain data extracted from the annual TRANSPROC report and is filtered to show Active Component Soldiers receiving either an Honorable or an Other than Honorable General Discharge. Some of the data in the above charts contain blank fields and may not reflect the total number of Soldiers transitioned to the state.

68 - Enlisted Medical

Separation 76%

Information on Soldiers Transitioned to Louisiana (664)



Page | 14

Separation 82%

Mississippi

FY23 Mississippi Total Army Recor Total Soldiers En Total from MS st Total Soldiers Tra	rds tered in MS aying in MS	;		59,535 315 158 373	5 3	Loss of 157 Mississippians Gain of 215 non-Mississippians				
Entered in MS (3	315)	Transitio	ned from a b	ase in MS	0	Staying in MS		0		
•	•	N/A				Going to another s	tate		0	
								4.50		
		Transitio	ned from a b	ase NOT in MS	315	Going to MS Going to another s	tate	158	157	
						doing to unother 3	tate		137	
Did not enter in	MS (59,220)	Transitio	ned from a b	ase in MS	0	Staying in MS		0	_	
		Transitio	nad fram a b	ase NOT in MS	59,220	Going to another so	tate	215	0	
		Hansido	neu nom a b	Going to another s	tate	213	59,005			
				Total to Mississipp		373	,			
						Total to another st	:ate		59,162	
INFORMAT	ION ON SOLDIE	ERS TRANSI	TIONED TO	MISSISSIPPI (3	73)	AGE				
						55+ 1				
300 —						45-54 15				
200 — 222						35-44	41			
232							41			
100 —	86					25-34		136	6	
		31	13	9	2	17-24			180	
0 — E1-E4	E5-E6	E7+	01-03	04-06	W1-W5	0	75	150	225	
Retirement						•		100		
18%				TOP 5 MOS	SERIES		emale 14%			
			11 Infantra	,		76				
			11 - Infantry uartermaster		42	/6				
) <u>L</u> Q	aar cer master		14					

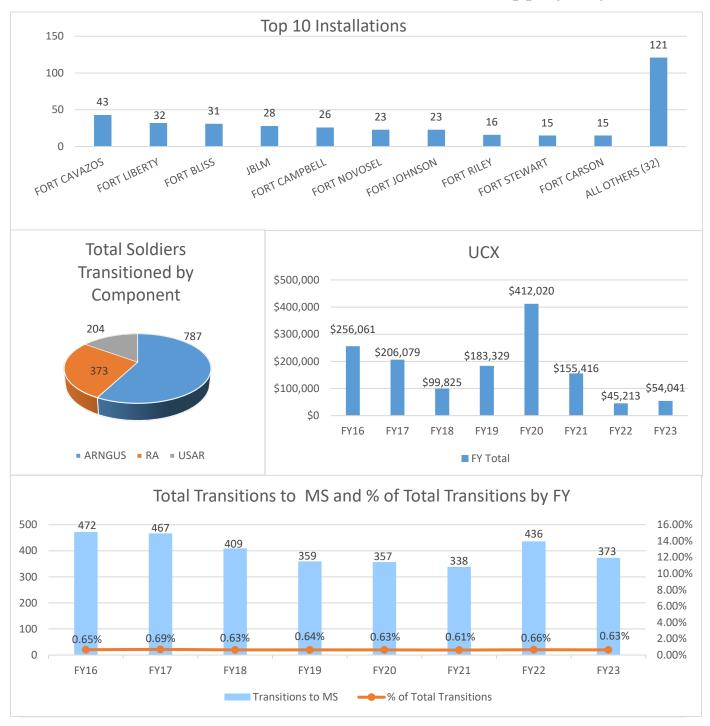
Page | 15

86%

The above table and charts contain data extracted from the annual TRANSPROC report and is filtered to show Active Component Soldiers receiving either an Honorable or an Other than Honorable General Discharge. Some of the data in the above charts contain blank fields and may not reflect the total number of Soldiers transitioned to the state.

25 - Signal 12 - Engineer 91 - Field Mechanic

Information on Soldiers Transitioned to Mississippi (373)



Page | 16

North Carolina

Total Arn Total Sol Total fro	m NC stay	s red in NC	IC			59,535 2,605 1,400 4,270		Loss of 1,209 Gain of 2,87				
Entered	in NC (2,6	05)		sitioned fro Liberty 545		NC	545	Staying in No		state	470	75
				sitioned fro		OT in NC	2,060	Going to NC			930	
								Going to and		tate		1,130
Did not enter in NC (56,930)			Tran	sitioned fro	m a base in	NC	5,500	Staying in No				3,304
			Tran	Transitioned from a base NOT in NC				Going to NC Going to another state			674	50,756
								Total to Nor	th Car	olina	4,270	55,265
INF	ORMATIC	N ON SOLD	IERS TR	ANSITIONE	D TO NOR	TH CARO	LINA (4,2	AGF				,
1,500									30	328		
1,000	1,478	1,336						35-44			979	
500 -	1,170		852	265	214			25-34				1,878
0 -					214	1	124	17-24			1,055	
	E1-E4	E5-E6	E7+	01-03	04-06	07+	W1-W5		0 4	400 80	0 1,200 1,6	00 2,000
Retirem	nent				TO	OP 5 MO	S SERIE	S		Female 19%		
36%				92 - Quar	- Infantry termaster 25 - Signal		441 380	747				

Page | 17

Male

81%

The above table and charts contain data extracted from the annual TRANSPROC report and is filtered to show Active Component Soldiers receiving either an Honorable or an Other than Honorable General Discharge. Some of the data in the above charts contain blank fields and may not reflect the total number of Soldiers transitioned to the state.

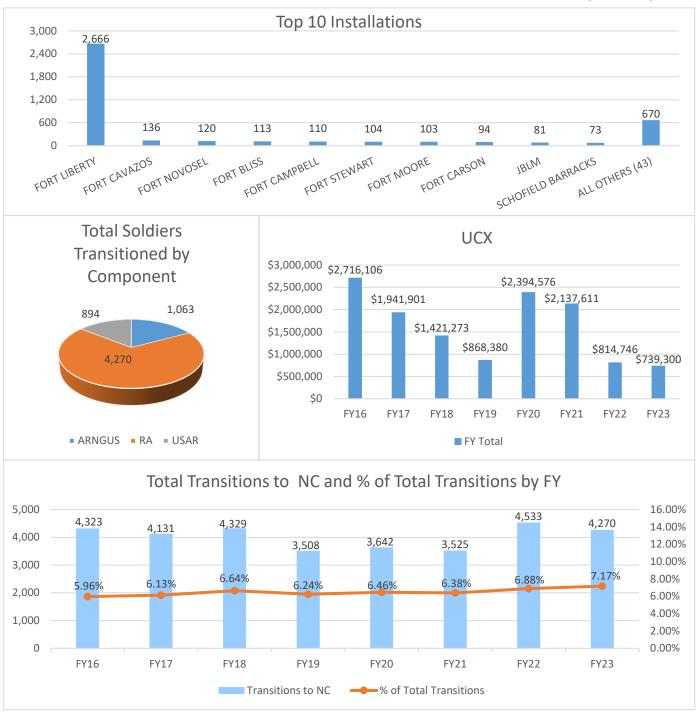
271

91 - Field Mechanic 13 - Field Artillery

Separation

64%

Information on Soldiers Transitioned to North Carolina (4,270)



Page | 18

Oklahoma

FY23	Oklahoma	

Total Army Records

Total Soldiers Entered in OK

Total from OK staying in OK	372	Loss of 645 Oklahomans			
Total Soldiers Transitioned to OK		897	Gain of 525 non-Oklahomans		
Entered in OK (1,017)	Transitioned from a base in OK	77	Staying in OK	48	
	Fort Sill 77(48/29)		Going to another state		29
	Transitioned from a base NOT in OI	ζ 940	Going to OK	324	
	Transitioned from a base Not in or	· 540	Going to another state	324	616
			comb to another state		

59,535

1,017

Did not enter in OK (58,518)Transitioned from a base in OK

1,126 Staying in OK

Going to another state

Transitioned from a base NOT in OK

01-03

Going to another state 812
57,392 Going to OK 211
Going to another state 57,181
Total to Oklahoma 897

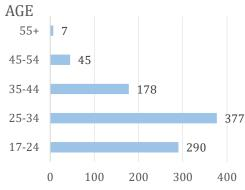
Total to another state 58,638

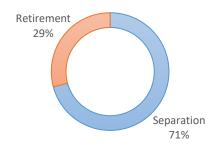
314

400 300 200 100 45 220 45

E7+

INFORMATION ON SOLDIERS TRANSITIONED TO OKLAHOMA (897)

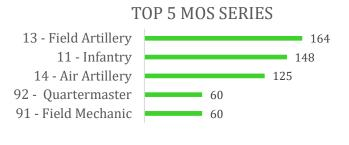




E5-E6

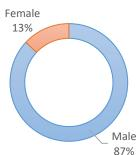
0

E1-E4



19

W1-W5



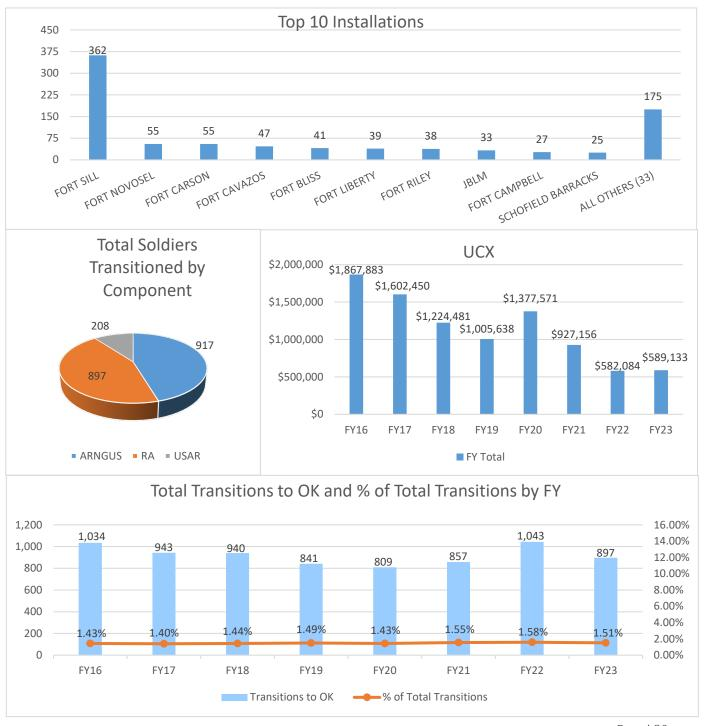
Page | 19

The above table and charts contain data extracted from the annual TRANSPROC report and is filtered to show Active Component Soldiers receiving either an Honorable or an Other than Honorable General Discharge. Some of the data in the above charts contain blank fields and may not reflect the total number of Soldiers transitioned to the state.

22

04-06

Information on Soldiers Transitioned to Oklahoma (897)



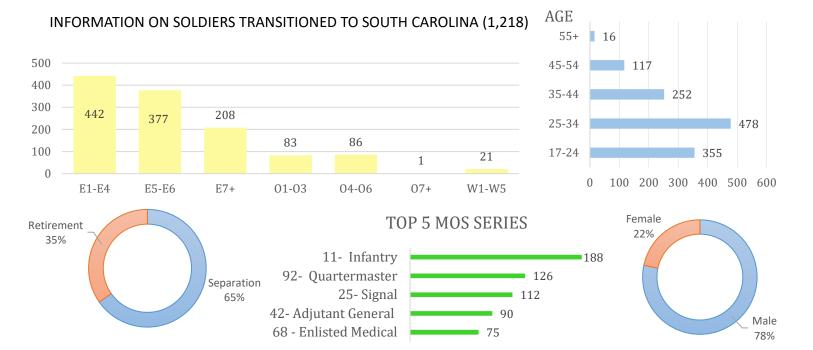
Page | 20

South Carolina

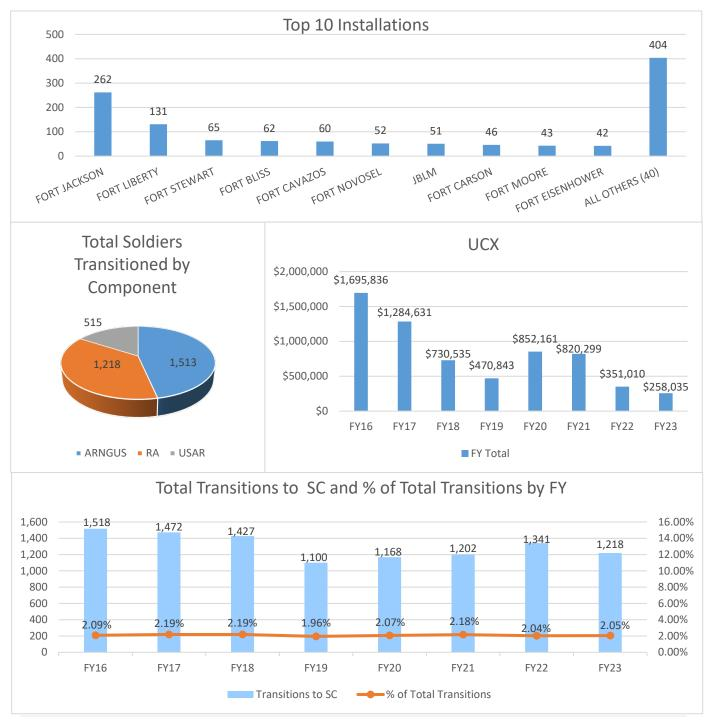
EV22 (South	Carolina	•

Total Army Records	59,535	
Total Soldiers Entered in SC	1,435	
Total from SC staying in SC	554	Loss of 881 South Carolinians
Total Soldiers Transitioned to SC	1,218	Gain of 664 non-South Carolinian

Entered in SC (1,435)	Transitioned from a base in SC	46	Staying in SC	38	
	Fort Jackson 46(38/8)		Going to another state		8
	Transitioned from a base NOT in SC	1,389	Going to SC	516	
			Going to another state		873
Did not enter in SC (58,100)	Transitioned from a base in SC	446	Staying in SC	224	
			Going to another state		222
	Transitioned from a base NOT in SC	57,654	Going to SC	440	
			Going to another state		57,214
			Total to South Carolina	1,218	
			Total to another state		58,317



Information on Soldiers Transitioned to South Carolina (1,218)

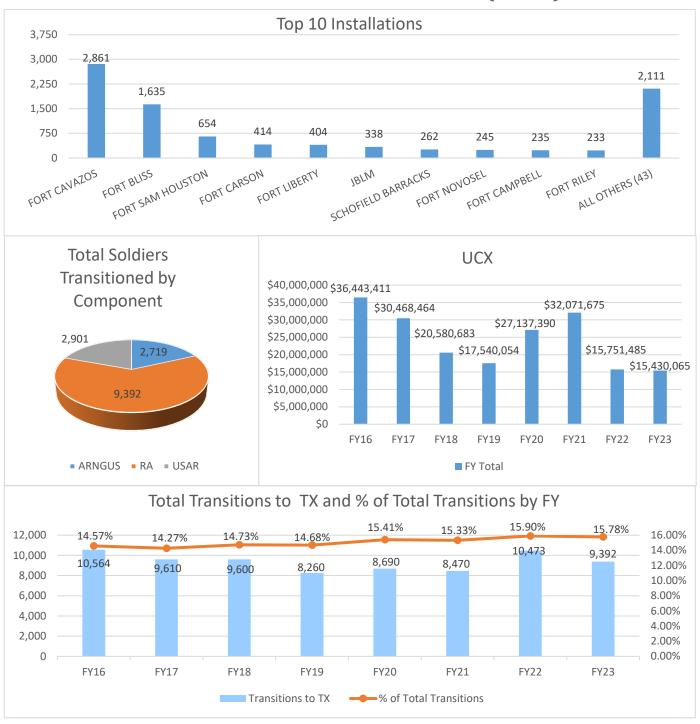


Page | 22

Texas

FY23 Texas Total Army Records Total Soldiers Entered in TX Total from TX staying in TX Total Soldiers Transitioned to Entered in TX (6,325)	Transition Fort Cavaz Fort Bliss (ed from a bas os 1,034(960, 527(559/68) Houston 201(1	/74)		Loss of 2,017 Gain of 5,084 Staying in TX Going to anot	non-Texans	s 1,703	159
	Transition	ed from a bas	e NOT in TX	4,463	Going to TX Going to anot	her state	2,605	1,858
Did not enter in TX (53,210)	Transition	ed from a bas	e in TX	8,706	Staying in TX	h t - t -	3,447	F 250
	Transition	ed from a bas	e NOT in TX	44,504	Going to anot Going to TX		1,637	5,259
					Going to anot Total to Texa	5	9,392	42,867
					Total to anot	ner state		50,143
INFORMATION ON	SOLDIERS TRANS	TIONED TO T	TEXAS (9,39	2)	AGE 55+	96		
5,000					45-54	637		
4,000 — 3,000 —					35-44	1,	720	
2,000 - 4,159 - 2,871	1,270				25-34			3,878
1,000	468	429	7	188	17-24		3	,061
E1-E4 E5-E6	E7+ 01-03	04-06	07+	W1-W5	0	1,200 2	,400 3,	600 4,800
Retirement 30%		TC	P 5 MOS S	SERIES		Female 19%		
Sepa	92 - Qı 91 - Fie	1 - Infantry artermaster eld Mechanic sted Medical 25 - Signal		9 85 808 712				Male 81%

Information on Soldiers Transitioned to Texas (9,392)



Page | 24

CONTACTS

Contact/ Company Information

Joseph Prestigiacomo Sr. Research Analyst Tanya Wright

Research Analyst

U.S. Army Soldier for Life 251 18th Street South, Arlington, VA 22202 Tel (703) 545-2637

Email: usarmysoldierforlife@army.mil

https://soldierforlife.army.mil/Transitioned-Soldier-Analytics





Last Updated: 02/15/2024